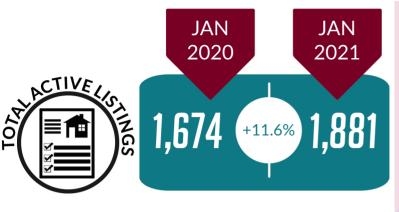
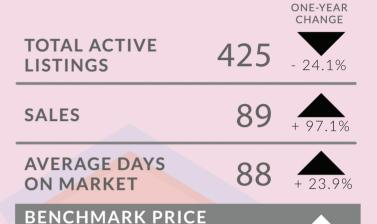
REALTOR® DATA

VANCOUVER - WEST

JANUARY 2021

+ 6.8%



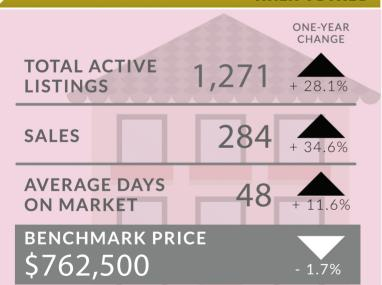




TOP NEIGHBOURHOODS BY SALES
POINT GREY

AREA TOTALS

DETACHED PROPERTIES



TOP NEIGHBOURHOODS BY SALES

DOWNTOWN VW

	ONE-YEAR CHANGE
TOTAL ACTIVE LISTINGS	185 - 6.1%
SALES	34 + 41.7%
AVERAGE DAYS ON MARKET	32 - 67.0%

\$1,142,100

\$3,172,600



TOP NEIGHBOURHOODS BY SALES

CAMBIE

CONDOMINIUMS

TOWNHOMES



